
Installation Guide

Straight Channel Section for Fiber Routing System

Models: SRFC5STR48, SRFC5STR72, SRFC10STR48, SRFC10STR72



Este guía esta disponible en español en la página de Tripp Lite: tripplite.com/support Ce guide est disponible en français sur le site Web de Tripp Lite : tripplite.com/support Русскоязычная версия настоящего краткого руководства представлена на веб-сайте компании Tripp Lite по адресу: tripplite.com/support

WARRANTY REGISTRATION

Register your product today and be automatically entered to win an ISOBAR surge protector in our monthly drawing!

tripplite.com/warranty

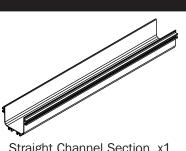






1111 W. 35th Street, Chicago, IL 60609 USA • tripplite.com/support Copyright © 2020 Tripp Lite. All rights reserved.

Parts List



Straight Channel Section, x1

Models and Dimensions

Before proceeding with installation, first confirm your model and dimensions.

Model	Cross-Sectional View	Height	Interior Width	Length
SRFC5STR48		4.6 in. (118 mm)	4.8 in. (120 mm)	48 in. (1219 mm)
SRFC5STR72		4.6 in. (118 mm)	4.8 in. (120 mm)	72 in. (1829 mm)
SRFC10STR48		4.6 in. (118 mm)	9.5 in. (241 mm)	48 in. (1219 mm)
SRFC10STR72		4.6 in. (118 mm)	9.5 in. (241 mm)	72 in. (1829 mm)

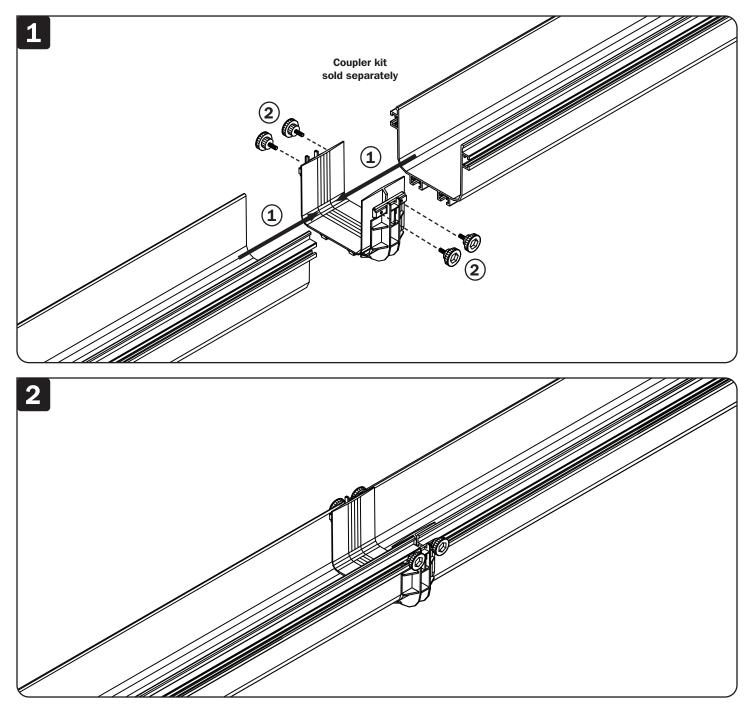
Additional Accessories

All accessories are sold separately.

Accessory M	odel Number		
5 in. (120 mm) System	10 in. (240 mm) System	Accessory Description and Function	
SRFC5CPL5	SRFC10CPL10	Coupler Kit to Connect Channels and Fittings	
SRFC5RAMP SRFC10RAMP		Up/Down Ramp to Change Level of a Horizontal Run	
SRFC5ELBOW	SRFC10ELBOW	90-Degree Fitting to Create Elbow in a Horizontal Run	
SRFC5JUNT	SRFC10JUNT	NT T-Shaped Fitting to Create 90-Degree Branch from a Straight Run	
SRFC5JUNT4	SRFC10JUNT4	4-Way Cross Fitting to Create a Junction with 2 Horizontal Exits	
SRFC5DROP	SRFC10DROP	Trumpet Drop-Out Kit to Limit Bend Radius at an Exit from a Channel, Horizontal T or Vertical T	
SRFC4	WTRFL	Movable Waterfall Adapter to Enable Cable to Cascade over the Side at a Horizontal Exit	
SRFC4V	VTRFL36	Movable Waterfall Adapter with Pipe to Enable Cable to Cascade over the Side into 36 in. Corrugated Plastic Pipe at a Horizontal Exit	
SRFC4V	VTRFL48	Movable Waterfall Adapter with Pipe to Enable Cable to Cascade over the Side into 48 in. Corrugated Plastic Pipe at a Horizontal Exit	
SRFC5CAP SRFC10CAP		End Cap Kit to Close off the End of a Channel for a Professional, Finished Look	
SRFC5	SCPL10	Adapter to Combine 5 in. (120 mm) Components with 10 in. (240 mm) Components	

Installation

Straight channel sections carry fiber cables horizontally through the system. Connect to additional straight channel sections or other fittings using SRFC5CPL5 or SRFC10CPL10 couplers, sold separately. Tighten screws and nuts by hand, no tools necessary.



Tripp Lite has a policy of continuous improvement. Specifications are subject to change without notice. Photos and illustrations may differ slightly from actual products.



1111 W. 35th Street, Chicago, IL 60609 USA • tripplite.com/support